Chita-nanbu Regional Environmental Center (in Taketoyo Town) will start operation from April 2022. Consequently, changes will be made to the disposal method for combustible (burnable) waste and some oversized trash.

> April 2022~ Household

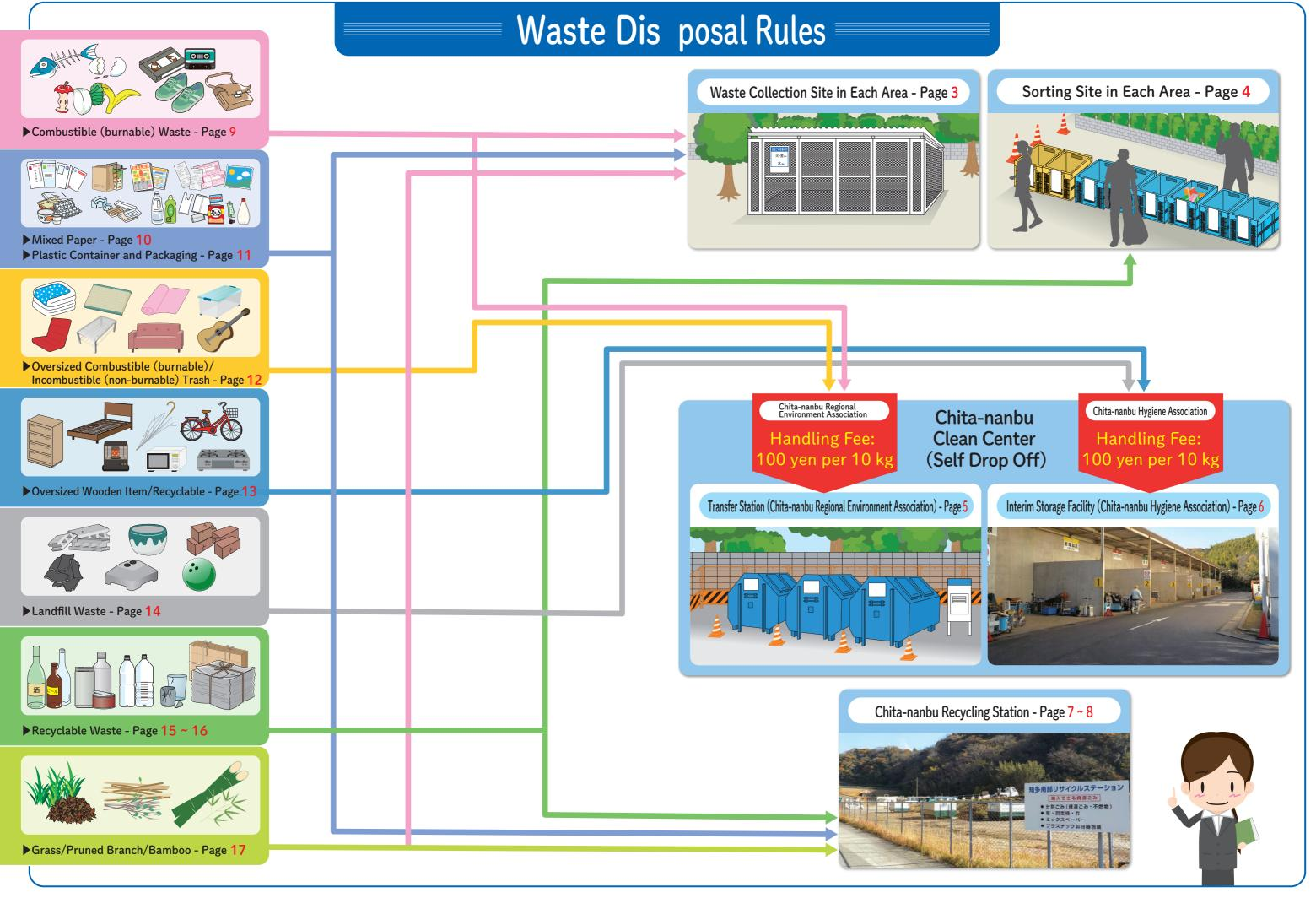
Do your part, sort your trash. How to Sort or Dispose of Waste & Recyclable BOOK



Keep track of the collection days for your area by writing them down below!



Chita-nanbu Hygiene Association/Mihama Town/Minamichita Town/Chita-nanbu Regional Environment Association



From April 2022

Items accepted at the waste collection site or sorting site in each area

*Please refer to your town's newsletter for information such as the waste collection days for your area. *Please refer to each corresponding page for details such as the disposal method.





Chita-nanbu Hygiene Association - Tel: 0569-62-0402 Mihama Town (Environment Division) - Tel: 0569-82-1111 Minamichita Town (Environment Division) - Tel: 0569-65-0711



Chita-nanbu Clean Center Location: 1-77, Kashinoki, Utsumi, Minamichita

Drop off Monday ~ Friday (including public holidays) hours 2nd and 4th Saturday (including public holidays)

8:45 a.m. - 12:00 p.m. 1:00 p.m. - 4:15 p.m. 8:45 a.m. - 12:00 p.m.

(anything less than 10 kg will be rounded up to 10 kg). OPayment is to be made in cash only and on the same day. OPayment for the Transfer Station and Interim Storage facility is calculated separately. (In case of combined drop-off, weighing and payment will be done twice). ORecyclables are not accepted at the Chita-nanbu Clean Center. Please bring it over to the Chita-nanbu Recycling Station.

○A handling fee is required and the amount is calculated based on the drop off quantity.

From April 2022

Items accepted at the Chita-nanbu Recycling Station





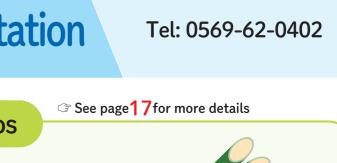
Chita-nanbu Recycling Station

Location: 17, Ikeda, Utsumi, Minamichita

Drop off hours

Monday ~ Friday (including public holidays) 8:45 a.m. - 12:00 p.m. 1:00 p.m. - 4:15 p.m.

2nd and 4th Saturday (including public holidays) 8:45 a.m. - 12:00 p.m.





Combustible (burnable) Waste

Accepted locations

Waste Collection Site in Each Area

Chita-nanbu Clean Center (Transfer Station)

Chita-nanbu Regional Environmental Center

Rules

Waste Collection Site in Each Area - Page 3



- Food scraps should be composted as much as possible.
- Liquid should be drained and the bag securely tied. Edible oil should only be disposed of during the waste oil collection period. (If the amount is minimal, you may dispose of it as combustible (burnable) waste after either soaking it up with a paper/cloth or coagulating it with oil solidifiers).



• Remove any metal parts as much as possible and dispose of them at the sorting site in the other (metals) bin.



- •When disposing of grass and leaves as combustible (burnable) waste, please contain it within the town's designated trash bag.
- •Pruned branches and bamboos should be chopped to match the sizes stated above and bundled using the town's designated trash bag (45 liters).
- •There will be no handling fee if it is taken directly to the Chita-nanbu Recycling Station. Also, containing within a trash bag is not necessary in this case.
 - Grant See page **17** for more details



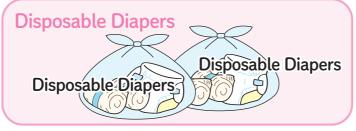


- Non-plastic containers and packaging should be disposed of as combustible (burnable) waste.
- Items that are too large to fit into the town's designated trash bags should be treated as oversized waste.



· If it fits into the town's designated trash bag, items such as futons (bedding) can also be disposed of as combustible (burnable) waste at your area's waste collection site.

(If the item does not fit into the town's designated trash bag, it should be treated as an oversized combustible (burnable) trash)



·Disposable adult or baby diapers should be contained within transparent or semi-transparent bags, with an indication written and disposed of at your area's collection site. ·Former town's designated trash bags (green for Mihama Town and yellow for Minamichita Town) should not be used. *Pet diapers do not fall into this category.

*There will be a handling fee of 100 yen for every 10 kg if it is taken directly to the Transfer Station or the **Regional Environment Center.**

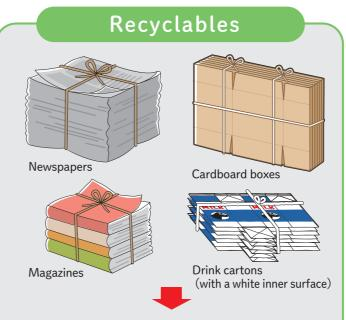
- OWhen disposing at your area's collection site (excluding disposable diapers), please make sure to use the town's designated trash bag (combustible (burnable) waste)
- OAlthough it is not necessary to use the town's designated trash bag (combustible (burnable) waste) if taken directly to either the Chita-nanbu Clean Center (Transfer Station) or the Chita-nanbu Regional Environmental Center, if the waste produces a strong odor or is easily scattered, please contain it within a bag. Please use either a transparent or semi-transparent bag to ensure that the contents are visible.
- OFor more information, please contact the Chita-nanbu Regional Environment Association (tel: 0569-84-1007).



Items should be contained within the town's designated trash bag and disposed of on the collection day for mixed paper. Items can be put out for collection even on rainy days.



What are papers that do not fall under this category?



Please dispose of it either at your area's sorting site or bring it to the Chita-nanbu **Recycling Station.**



Chita-nanbu Recycling Station- Page 8

Items can be taken directly to the Chita-nanbu Recycling Station. Please use the town's designated trash bag. Items can be brought in even on rainy days.

- Mixed papers refers not only to (snack) boxes, etc.) packaging with the 🛲 symbol, but also flyers, paper wrappers, photos, (windowed) envelopes, paper bags, note pads, etc.
- *Receipts and delivery slips that use carbon paper, calendars, posters, etc., made of overcoating paper or synthetic paper also falls under this category.
- *Documents secured using staplers/clips or flyers enclosed within plastic bags can also be disposed of as it is.



Soiled Paper

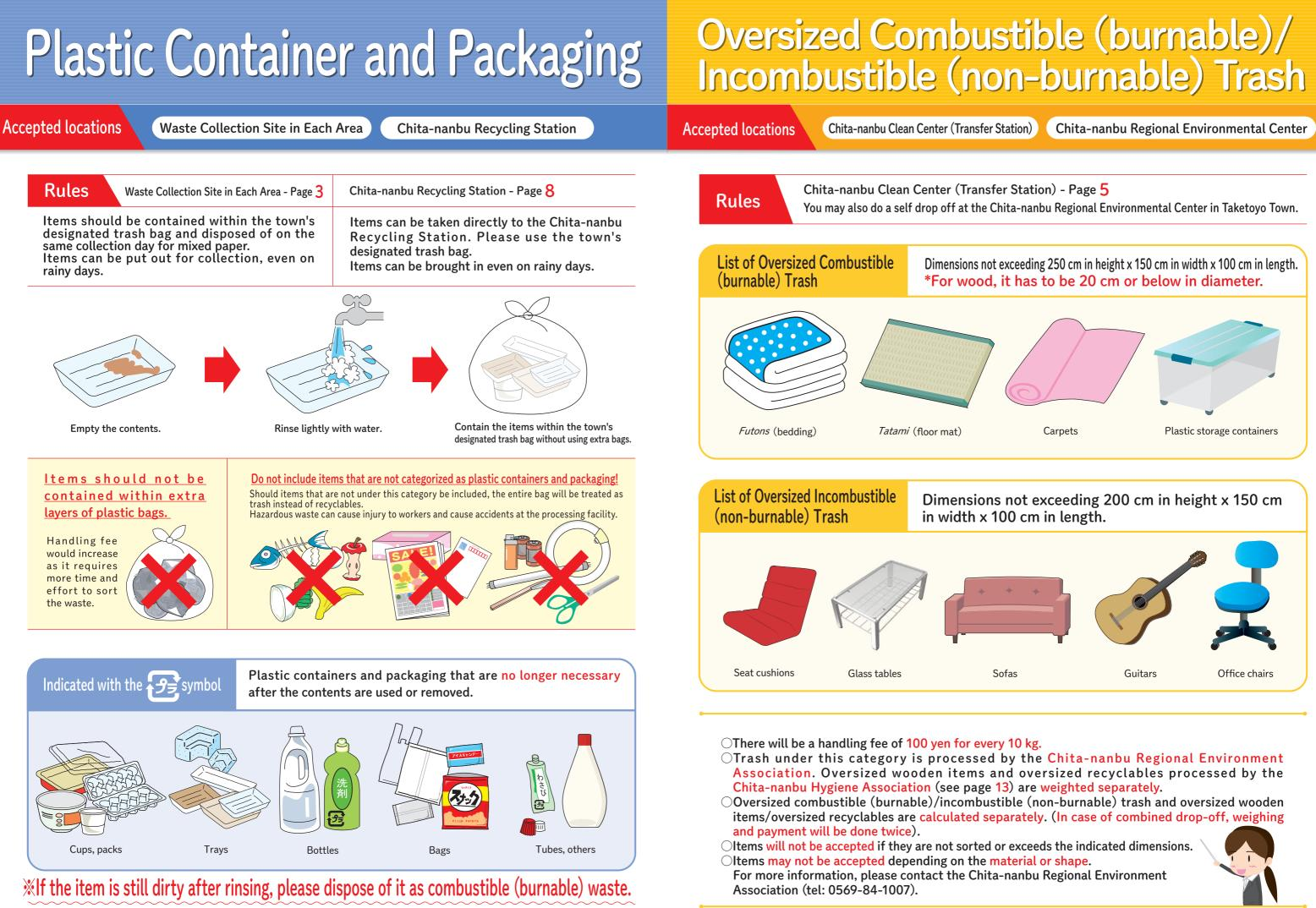
•Soiled paper - used tissues, disposable diapers, etc. *See page 9 for information on disposable diapers.





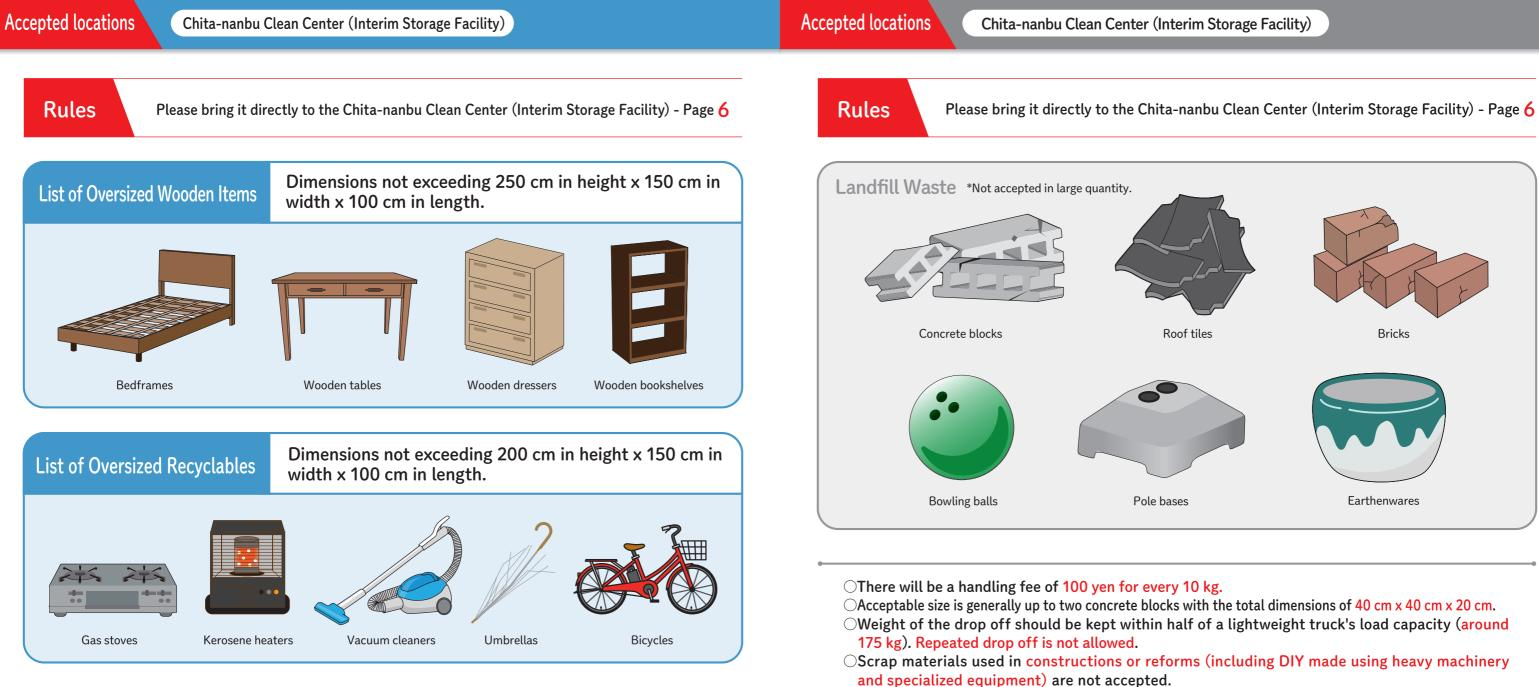
Disposed of as combustible (burnable) waste.

Does not fall under this category as it may stain other recyclable items.



Oversized Wooden Item/Recyclable

Landfill Waste



OThere will be a handling fee of 100 yen for every 10 kg.

- Orrash under this category is processed by the Chita-nanbu Hygiene Association. Oversized combustible (burnable)/Incombustible (non-burnable) trash processed by the Chita-nanbu Regional Environment Association (see page 12) are weighted separately.
- Oversized combustible (burnable)/incombustible (non-burnable) waste and oversized wooden items/oversized recyclables are calculated separately. (In case of combined drop-off, weighing and payment will be done twice).
- Oltems will not be accepted if they are not sorted or exceeds the indicated dimensions.
- **Remove the cloth/vinyl material from the umbrella before disposal.**
- **Exhaust all contents** before disposing of the stoves.
- Oltems may not be accepted depending on the material or shape. For more information, please contact the Chita-nanbu Hygiene Association (tel: 0569-62-0402).





OWhile unwanted soil and stones from gardens and backyards are not categorized as [trash] due to their organic nature, they are accepted at the indicated locations if the above requirements are met.

quantity.

(tel: 0569-62-0402).



Oltems such as plasterboard that contains gypsum are not accepted, as toxic gas (hydrogen sulphide) may be emitted during the landfill process.

Oltems may not be accepted depending on the material, shape or drop off

For more information, please contact the Chita-nanbu Hygiene Association



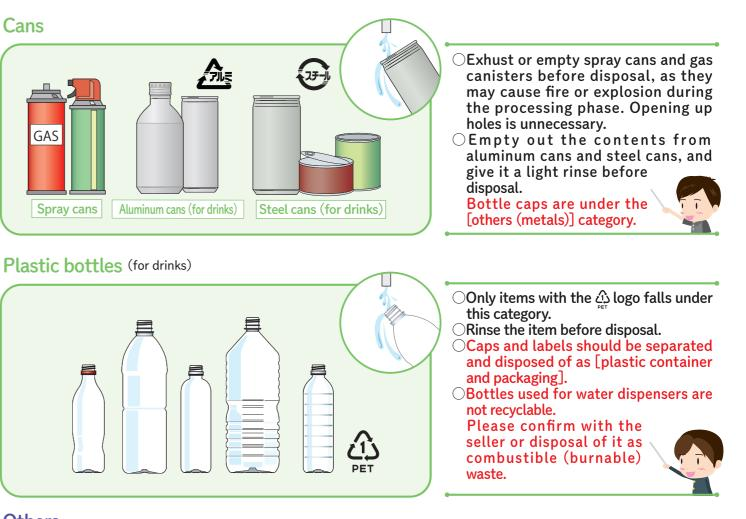


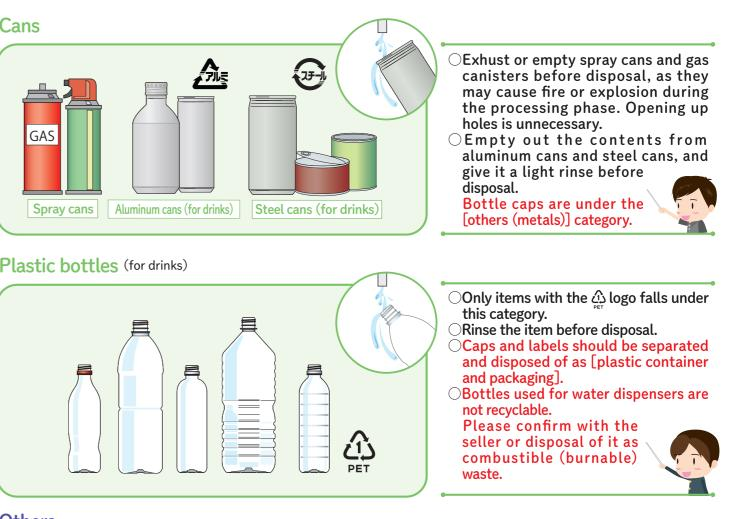
OClasps, duct tapes, wrappers, etc., used for cardboard boxes should be removed before disposal.

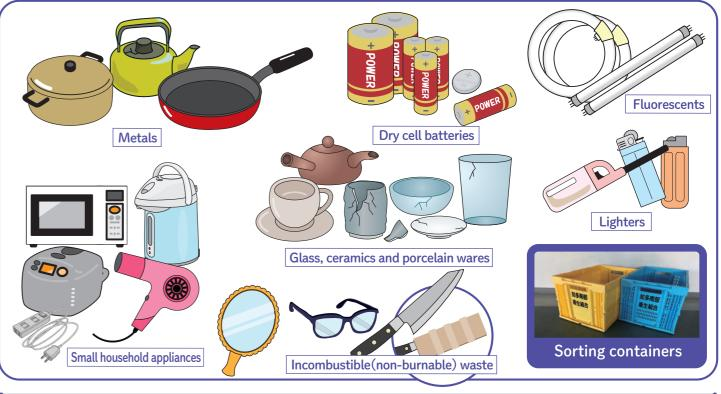
- OClothes should be washed before disposal. Unwashed clothes can be disposed of as combustible (burnable) waste.
- OWorkwears and traditional Japanese clothing should be disposed of as combustible (burnable) waste.
- Only drink cartons with white inner surfaces are recyclable. Rinse, cut open and dry before disposal.
- ODrink cartons with inner foil lining (aluminum) are not recyclable and should be disposed of as Mixed Paper.
- OPapers and fabrics should be of a carriable size and tied criss-cross with a rope or string before being disposed of at your area's sorting site.

If it rains, please hold on to the next collection day.

OPapers and fabrics can be brought into the Chita-nanbu Recycling Station even on rainy days. In addition, clothes do not have to be secured with a rope or string during disposal.







OExhust the content from lighters before disposal, as they may cause fire during the processing phase. OSmall household appliances, without disassembling the components, have to fit within the sorting containers (30 cm in length x 40 cm in width x 35 cm in height). If the item does not fit within the sorting containers, it should be disposed of as an

- oversized recyclable.
- Composite products are considered as incombustible (non-burnable) waste.
- E.g. Eyeglasses lenses (glass) + frames (plastic/steel). \bigcirc For sharp objects such as knives, firmly wrap the blade portion with cloth or tapes.



Grass, Pruned Branch, Bamboo

Accepted locations Waste Collection Site in Each Area Chita-nanbu Clean Center (Transfer Station) Chita-nanbu Recycling Station				
	Rules	Waste Collection Site in Each Area - Page 3	Chita-nanbu Clean Center (Transfer Station) - Page <mark>5</mark>	Chita-nanbu Recycling Station - Page <mark>8</mark>
	Bundle the items using the town's designated trash bag (45 liters) and dispose of it at your area's collection site as combustible (burnable) waste.		A handling fee of 100 yen per 10 kg would be required if brought directly to the Chita-nanbu Clean Center (Transfer Station) and is disposed of as combustible (burnable) waste.	There will be no handling fee if brought directly to the Chita-nanbu Recycling Station and is disposed of as recyclables.

Reference image for disposal at the collection site



Things to take note of during drop off at the Chita-nanbu Recycling Station.



OSeparate the items into their respective categories - [grass, leaves], [branches, trees], [bamboos, bamboo grass]. The recycling process cannot take place if they are not separated. In addition, make sure that combustible (burnable) waste or cans are not mixed in during disposal. \bigcirc Snap off the branches when disposing of trees.

- ODrop off at the Chita-nanbu Recycling Station is limited to items that are within 180 cm in length and 15 cm in width (cross-section).
- Over the second seco of moistures, which facilitates decomposition and releases foul odor. Please dispose of it as combustible (burnable)


waste. OBotanical plants may not be accepted depending

Hygiene Association (tel: 0569-62-0402).

on their species.

For more information, please contact the Chita-nanbu


Items that are not accepted (disposed of as combustible (burnable) waste).



onion, lettuce, etc.



Pansy, sunflower, etc.







sweet pea, etc.

Lanceleaf coreopsis, etc.

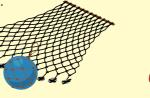
Items not accepted

★Items not accepted are listed below. For confirmation on the disposal method, please inquire with either the Chita-nanbu Hygiene Association or your town hall's Environment Divison.



For items that are listed in Japan's [Home Appliance Recycling Law], please consult your local appliance retailer or look into appliance replacement services. For more details, check out the official [Association for Electric Home Appliances of Japan] website.





Industrial wastes generated by the fishing industries are not accepted. Please consult with either the fishery association or a disposal service provider.





Industrial wastes generated by the agriculture industries are not accepted. Please consult with either the agriculture center or a disposal service provider.





Engine powered machines are not accepted. Please consult with your local retailer.

- •If illegal dumping happens on your property, report it to the police and consult your town hall's environment division before clearing the trash.
- Regardless of whether the incident was reported, if the perpetrator can not be found, the property owner will have to dispose of the trash. %In compliance with the Waste Management and Public Cleansing Law (Fifth Article) *Reporting the crime does not mean that the police or your town hall's environment division will help with the disposal process.



